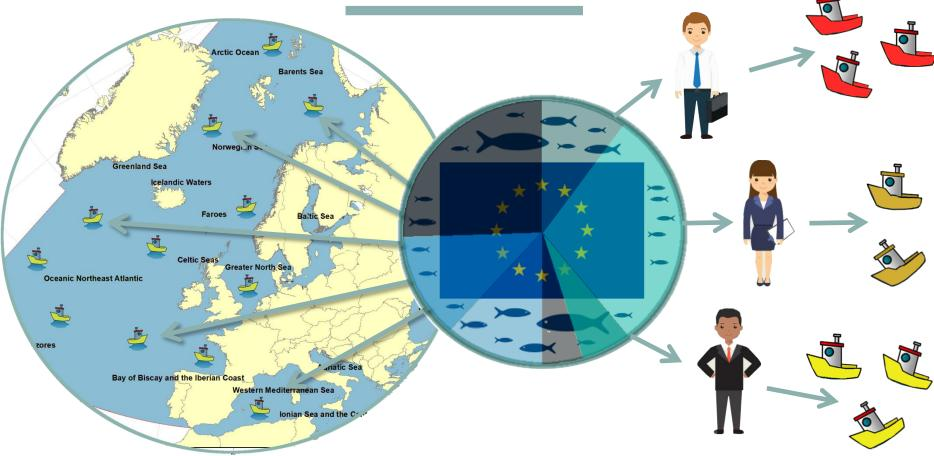
TAC management and choke effects in Ireland Julia Calderwood & Dave Reid





www.marine.ie

QUOTAS



MONTHLY QUOTAS



. .



HYPOTHESES



SEPTEMBER 1 2 3 4 5 6 7 8 9 10 11 12 13 14 15 16 17 18 19 20 21 22 23 24 25 26 27 28 29 30

HYPOTHESES

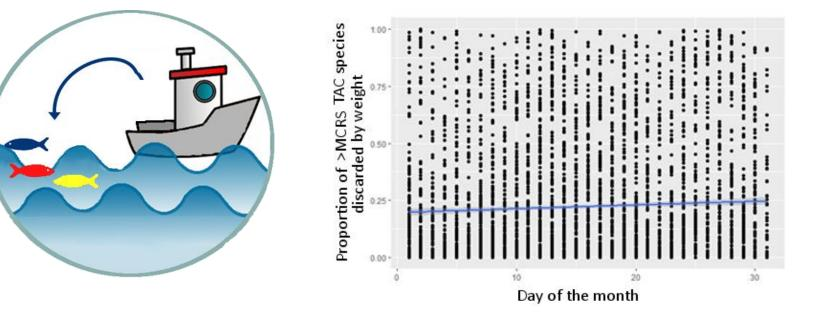
>MCRS TAC Species



DATA ANALYSIS

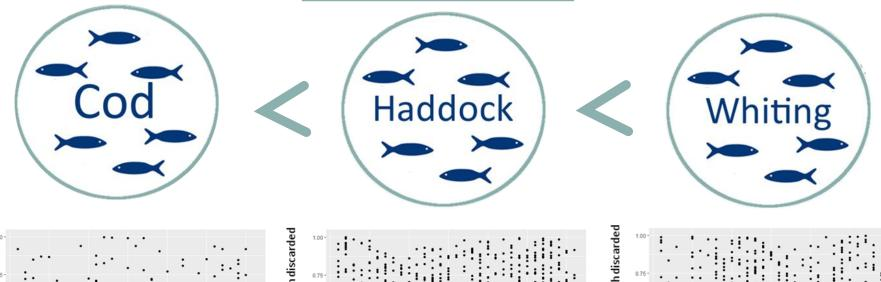


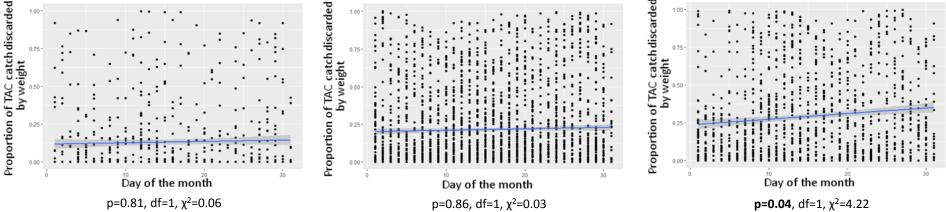
RESULTS



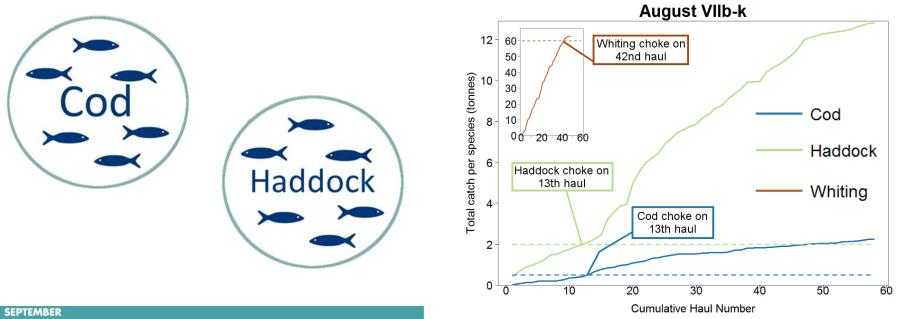
p=0.35, df=1, χ²=0.80

RESULTS



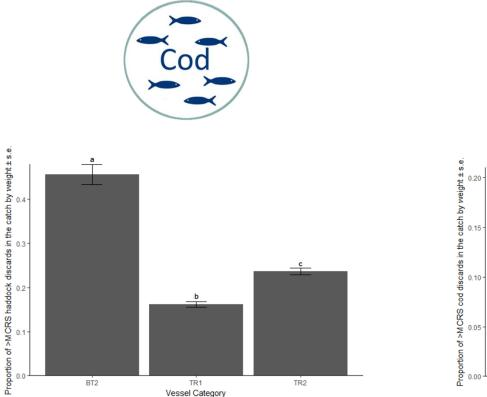


MONTHLY QUOTAS

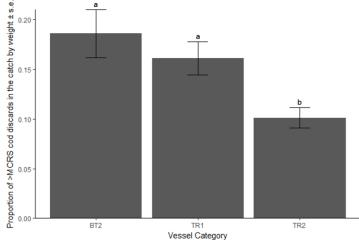


1 2 3 4 5 6 7 8 9 10 11 12 13 14 15 16 17 18 19 20 21 22 23 24 25 26 27 28 29 30

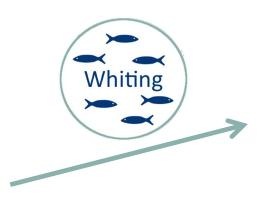
GEAR TYPE



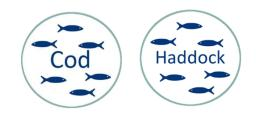




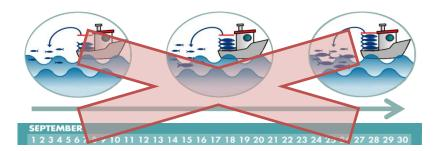
CONCLUSIONS



SEPTEMBER 1 2 3 4 5 6 7 8 9 10 11 12 13 14 15 16 17 18 19 20 21 22 23 24 25 26 27 28 29 30



SEPTEMBER 1 2 3 4 5 6 7 8 9 10 11 12 13 14 15 16 17 18 19 20 21 22 23 24 25 26 27 28 29 30



CONCLUSIONS

2019 onwards ???



SEPTEMBER

1 2 3 4 5 6 7 8 9 10 11 12 13 14 15 16 17 18 19 20 21 22 23 24 25 26 27 28 29 30

Thanks for listening





This project has received funding from the European Union's Horizon 2020 research and innovation programme under grant agreement No 633680